Liverpool Plains Shire Council

Delivery Program 2022-2026 and Operational Plan 2023-2024

Acknowledgement of Country

"We acknowledge the traditional owners and custodians of this land, the people of the Kamilaroi Nation.

We pay our respects to the Aboriginal Elders, both past and present.

We acknowledge and respect their continuing culture and the contribution they make to Liverpool Plains Shire"

Prepared by Liverpool Plains Shire Council

Contact Details: Liverpool Plains Shire Council 60 Station Street PO Box 152 Quirindi NSW 2343 Australia

Email: <u>council@liverpoolplains.nsw.gov.au</u> Phone: 02 6746 1755



Cover page – Quipolly Dam, Quipolly

Contents

Foreword by Mayor	1
Our Vision	1
Our Shire	2
Our Community	3
Our Councillors	4
Our Organisation	5
Planning for our Future	6
Our Strategic Approach	6
Delivering the Community Strategic Plan	7
Council's Level of Influence	g
Highlights of the Operational Plan	10
Budget Summary	11
Our Vision and Plan	14
Outcome 1:	15
A great rural lifestyle with access to quality services and facilities	15
Outcome 2:	27
Strong community, Council and business leadership	27
Outcome 3:	45
A sustainable environment	45
Outcome 4:	55
A thriving economy	55
Financial Information	65
Projected Income Statement 2023-2024 (4-year period)	65

Projected Cashflow Statement 2023-2024 (4-year period)	67
Projected Statement of Financial Position 2023-2024 (4-year period).	68
Budget by Functions 2023-2024	71
venue Policy	73
ummary	73
Current Year Rate Increase	73
tatement of Rating Structure	74
tatement of Charges	77
tatement of Fees	80
tatement of Pricing Methodology	80
tatement of Borrowings	81
	rojected Statement of Financial Position 2023-2024 (4-year period). udget by Functions 2023-2024

Foreword by Mayor

The Councillors, General Manager, senior staff and I are pleased to present the combined Delivery Program and Operational Plan for Liverpool Plains Shire Council. This document has been driven by our Community Strategic Plan, which was developed through extensive consultation with our community.

In recent years significant effort has gone into managing Councils operations given the testing environments of bushfires, flood and the lingering impacts of the COVID-19 pandemic. We are well aware of the impact these disasters have had on our ratepayers and residents and as a result, we have been careful in our budgeting for the upcoming year to consider all of these aspects.

The document is a key component of Councils Integrated Planning and Reporting Framework and translates your vision into tangible results for our community achievable given our resources. The plan is designed to provide quality services to our community in the current environment and work towards improving our sustainability into the future. Our services, projects, programs and events are focused on delivering outcomes you told us were important to you:

- A great rural lifestyle with access to quality services and facilities
- Strong community, council and business leadership
- A sustainable environment
- A thriving economy.

As a region with a strong history in agriculture, we continue to focus heavily on ensuring our assets and infrastructure meet the expected level of service for our community. As a result, a large portion of our operating budget continues to be attributed to roads and asset maintenance. The Liverpool Plains is a community that is capable and unique, and we want this message to be expressed through the work we do here at Council.

The Delivery Program describes how we will deliver these key objectives over the next four years. The Operational Plan identifies the actions we will take to deliver these objectives over the

2023-2024 financial year.

Council continues to deliver in a challenging environment as we provide a wide range of services and programs to our community. We will also continue to maintain local infrastructure while working hard to improve the organisation's long-term financial sustainability. The Councillors, General Manager, senior staff and I are looking forward to delivering quality outcomes for the residents, ratepayers and visitors of the Liverpool Plains.



Cr Doug Hawkins - OAM Mayor of Liverpool Plains Shire Council

Our Vision

"We aspire to have a great rural lifestyle that is inclusive of all cultures with access to quality services and facilities. Strong community, council and business leadership, whilst encouraging a thriving economy and a sustainable environment to carry us into the future."

Our Shire

Located in the New England North West Region of NSW, the Liverpool Plains Shire extends across the traditional lands of the Gamilaraay (Gomeroi) Aboriginal people. The Liverpool Plains sits at the junction of the New England and Kamilaroi Highways, approximately 350 kilometres north of Sydney, 250 kilometres north west of Newcastle and 60 kilometres south of Tamworth.

The population centres of Quirindi and Werris Creek are located at the heart of the Shire and are supported by several smaller villages and hamlets including;

- Blackville
- Caroona
- Currabubula
- Pine Ridge
- Premer
- Spring Ridge
- Wallabadah
- Willow Tree

The Liverpool Plains Shire Council comprises of 5,086 square kilometres and is located on the north-west slopes and plains region of New South Wales.



Our Community







identify as Aboriginal



\$1,165 Median weekly household income



Average of 2 motor vehicles per dwelling



gained

tertiary

qualifications



52% labour force of working age



Three largest ancestries are Australian, **English and** Australian Aboriginal

12% parents born overseas



Female Male

Average household size is 2.3 people



19% of eligible workforce volunteer



industry

32% have long-term health conditions

Panorama, Warrah Rid

Our Councillors

Liverpool Plains Shire Council's governing body comprises seven Councillors, all of whom are elected to carry out duties under the Local Government Act 1993 (the Act).

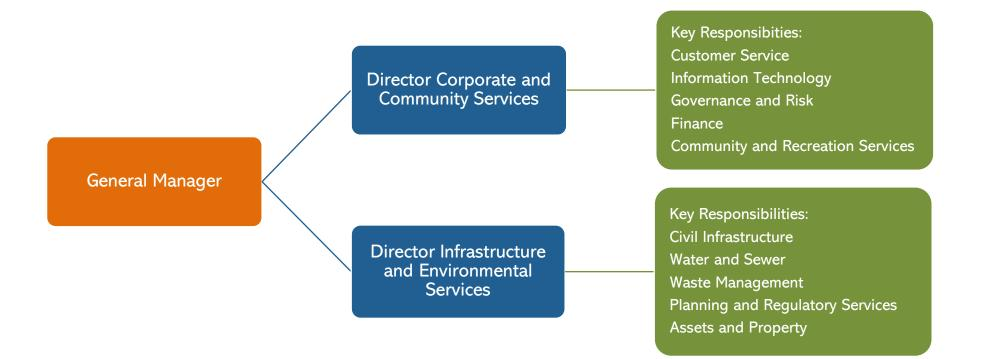
As our governing body, the Councillors are responsible for developing and endorsing the combined Delivery Program and Operational Plan and reviewing Council's performance in delivering on the activities and actions contained within it.

From left to right, Deputy Mayor Cr Ken Cudmore, Cr Paul Moules, Cr Yvonne Wynne, Mayor Cr Doug Hawkins OAM, Cr Donna Lawson, Cr Terry Cohen and Cr Jason Allan



Our Organisation

Council is led by our General Manager and assisted by two Directors. Collaboratively, the General Manager and the two Directorates are responsible for the implementation of the Delivery Program and Operational Plan.



Planning for our Future

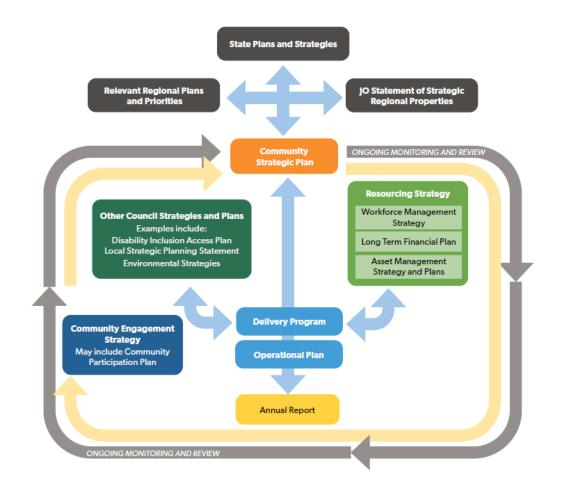
Our Strategic Approach

Integrated Planning and Reporting (IPR) is a strategic framework mandated by NSW Government legislation. The framework recognises local government's unique position of being a key advocate for community issues. A key requirement of this legislation is for councils and communities to work together better to plan for the future.

Last year the newly elected Council adopted the following planning and reporting documents:

- Community Strategic Plan (10+years)
- Community Engagement Strategy (4 years)
- Resourcing Strategies and Plans (4-10 years)
- Delivery Program (4 years)
- Operational Plan (1 year)

Refer to the diagram depicting the IPR cycle.



Delivering the Community Strategic Plan

Delivery Program 2022-2026

Our Delivery Plan is a statement of commitment to the community from the newly elected council and translates the community's aspirations and goals into clear actions. This plan is reviewed annually to determine which objectives can be achieved and resourced in the upcoming financial year and these actions then form the Operational Plan for 2023-2024.

Operational Plan 2023-2024

Our Operational Plan provides greater detail on the actions, projects and services planned for the current financial year.

Other information provided in this plan includes a detailed Annual Capital and Operational Budget, Capital Program, Council's Revenue Policy and Fees and Charges for the new financial year.

Assessing and reporting on progress

Council is required to report every six months to the community on how the Delivery Program is tracking to the measures outlined in the Operational Plan. This progress is outlined in both the Mid-Year and Annual Delivery Program Progress Reports.

Each year the Annual Report includes Councils achievements towards the implementation of the Delivery Program.



How to read the Delivery Program and Operational Plan

The following diagram shows how to read the following Community Strategic Plan objectives, the Delivery Program strategies and the Operational Plan actions on the same page.



	Actio	Actions 2023-2024								
Plan	Code	Description	Measure		Responsible Function	Budget Function	Completion Period			
ational	1.1.1.1	Meet with key community groups to identify potential partnerships	No. of partnerships initiated		Manager Community and Recreational Services	Community Service	Annually			
Opera	1.1.1.2	Partner with Gunnedah Shire Council on drought resilience funding	 Apply for funding Implement program subject to sapplication 	successful	Manager Community and Recreational Services	Community Service	Q4			
		1	1		1	1	1			
			the implementation of	Council officer re for implementing		<u> </u>	rgeted mpletion period			

Council's Level of Influence

Our Community Strategic Plan has been prepared by Council on behalf of our community. While Council has a custodial role to deliver on the aspirations articulated in the Plan, it is not wholly responsible for its implementation.

All of our community, including government agencies, local businesses, not-for-profit agencies and our residents have a role in its success.

The level of influence identifies the role Council plays in the delivery of the actions listed in the Delivery Program and Operational Plan. Councils three levels of influence are:



o Industry bodies etc

Highlights of the Operational Plan



A great rural lifestyle with

access to quality services and

Outcome 1:

facilities



Outcome 2: Strong community, Council and business leadership





Outcome 3: **A sustainable environment**

Outcome 4: A thriving economy

Replace the timber bridges on Gurton Street and Bridge Road	Promote and actively participate in the regions Local Advisory Groups	Advocate for sustainable farming and mining practices within the shire	Deliver the Werris Creek Industrial Precinct upgrade
Facilitate working groups to ensure Aboriginal heritage and cultural sensitivity is applied during the planning stage of projects	Comprehensive review of Councils Community Engagement Strategy to encompass all types of engagement across Council	Completion of the Waste Management Strategy program	Advocate for industry and employment development opportunities arising from the State Government's Namoi Regional Job Precinct
Effective management of the region's roads	Deliver improved accessibility to Council services and buildings	Delivering renewable energy solutions across Council facilities	Review Councils Planning controls, including the Growth Management Strategy
Effective implementation of the Freight Management Strategy	Work towards long-term financial sustainability	Deliver the Quipolly Water Project	

Budget Summary

The budget summary is an overview of our financial estimates for the term of the Delivery Program 2022-2026. The budget is reviewed annually and updated for the upcoming financial year and the following years. Detailed financial information is contained in the Financial Information section.

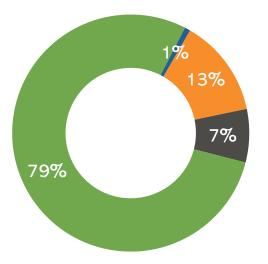
4-year budget forecast summary

The overall forecast for the next four years is approximately \$237.6 million;

		2023-2024 \$	2024-2025 \$	2025-2026 \$	2026-2027 \$
Operational expenditure (including depreciation)		38,313,724	35,467,331	35,769,020	36,460,980
Capital expenditure		49,049,273	19,121,118	11,727,396	11,672,725
	Total	87,362,998	54,588,449	47,496,416	48,133,706

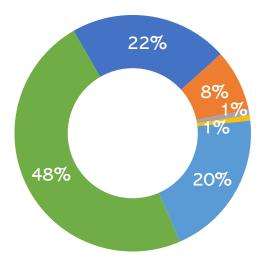
Budget at a Glance

2023-2024 Budget by Outcome



Legend	By Outcome	\$'000	%
	A great rural lifestyle with access to quality services and facilities	11,697	13%
	Strong community, council and business leadership	6,354	7%
	A sustainable environment	68,649	79%
	A thriving economy	662	1%
Total		87,363	100%

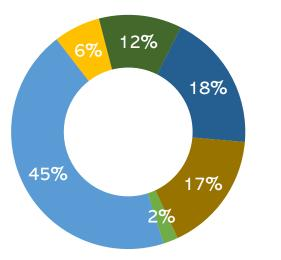
Funding at a Glance 2023-2024 Source of Income



Legend	Source of Funds	\$'000	%
	Grant Contributions - capital	32,672	48%
	Rates Income & Annual Charges	14,688	22%
	User Fees & Charges	5,705	8%
	Interest & Investments	557	1%
	Other Revenue	479	1%
	Grant Contributions - operating	13,681	20%
Total		67,782	100%

Capital Expenditure at a Glance

2023-2024 Capital Budget - by Asset Class



Legend	Asset Class	\$'000	%
	Buildings	1,019	2%
	Transport Infrastructure		45%
	Non-Infrastructure Assets		6%
	Community Facilities Water Infrastructure		12%
			18%
	Sewer Infrastructure	8,274	17%
Total		49,049	100%



Our Vision and Plan

Our role at Council is to use our community's vision to guide our plans and resources towards our future. The aspirations of the Liverpool Plains community are captured in the Community Strategic Plan for 2022-2032.

The four community outcomes are:



Liverpool Plains Shire Council | Delivery Program 2022-2026 and Operational Plan 2023-2024 | Page | 14

A great rural lifestyle with access to quality services and facilities

CSP - Objectives

Delivery Program - Strategies

1.1	We value beautiful landscapes, individual dynamic towns and	1.1.1	Liaise with all relevant state, federal and community organisations to support partnerships and facilitate safety initiatives
	villages and safe communities	1.1.2	Preserve and celebrate the character, heritage and culture of our region
	Our community is embracing and inclusive of all cultures.	1.2.1	Identify opportunities to partner with Aboriginal organisations and the community to recognise and retain Aboriginal heritage and culture
1.2	Recreation facilities support our communities sporting, health	1.2.2	Identify, seek and obtain grant funding for various community social needs
	and physical activity needs. We build on our strong community	1.2.3	Deliver and support events and festivals that promote engaged citizenship and foster civic pride
	spirit, resilience and sense of belonging	1.2.4	Implement Recreation Strategy 2019-2030 actions
1.3	Our health services meet our needs. Education services meets our needs and provide school, tertiary study and career	1.3.1	Advocate, facilitate and promote human services by working in partnership with philanthropic, local community groups and key departmental stakeholders across Education, Health, Recreation and Infrastructure portfolios
	pathways that support the community	1.3.2	Community Home Support Program - Meals On Wheels
	Our transport and	1.4.1	Develop a local transport strategy that addresses needs of the community and liaise and partner with other government stakeholders to facilitate optimum, achievable transport outcomes
	telecommunications expand to	1.4.2	Maintain Council assets in accordance with asset management plans
1.4	improve support for our business, lifestyle and remote working	1.4.3	Lobby for improved services and infrastructure, such as rail and road, and develop a regional strategy for improved services
	Working	1.4.4	Develop a strategic plan that encompasses all pedestrian facilities and coordinates investment to provide safe, convenient and connected active transport options and infrastructure

ß	Obje	tive					
	1.1	We value beautiful landscapes, individual dynamic towns and villages and safe communities					
	Strate	Strategy					
P	Code	Description	Responsible Manager	Level of Influence			
	1.1.1	Liaise with all relevant state, federal and community organisations to support partnerships and facilitate safety initiatives	Director Corporate and Community Services	Influence			

_	Actio	Actions 2023-2024							
Plar	Code	Description	Measure	Responsible Function	Budget Function	Completion			
Operational	1.1.1.1	Meet with key community groups to identify potential partnerships	No. of partnerships initiated	Manager Community and Recreational Services	Community Service	Annually			
	1.1.1.2	Partner with Gunnedah Shire Council on drought resilience funding	 Apply for funding Implement program subject to successful application 	Manager Community and Recreational Services	Community Service	Q4			

<u>م</u>	Objec	Objective						
ß	1.1	We value beautiful landscapes, individual dynamic towns and villages and safe communities						
	Strategy							
P	Code	Description	Responsibility	Level of Influence				
	1.1.2	Preserve and celebrate the character, heritage and culture of our region	Director Infrastructure and Environmental Services	Control				

an	Actio	ns 2023-2024				
ational Pla	Code	Description	Measure	Responsible Function	Budget Function	Completion
	1.1.2.1	Provide Cemetery services	1.As per legislative requirements 2.Develop a Cemetery Strategy	Director Infrastructure and Environmental Services	Public Cemeteries	Annually
Oper	1.1.2.2	Developing the Register of Memorial Trees for Fallen Soldiers	1.Validate register information 2.Register published on Councils website	Manager Assets and Property	Infrastructure and Environment	Q1

R	Objec	tive					
	1.2	Our community is embracing and inclusive of all cultures. Recreation facilities support our communities build on our strong community spirit, resilience and sense of belonging	es sporting, health and physic	al activity needs. We			
	Strate	Strategy					
P	Code	Description	Responsibility	Level of Influence			
	1.2.1	Identify opportunities to partner with Aboriginal organisations and the community to recognise and retain Aboriginal heritage and culture	Director Infrastructure and Environmental Services	Control			

Plan	Actio	ns 2023-2024				
	Code	Description	Measure	Responsible Function	Budget Function	Completion
Operational	1.2.1.1	Facilitate working groups to ensure Aboriginal heritage and cultural sensitivity is applied during the planning stage of projects	Provide Local Aboriginal Land Council sensitivity training to Councils Planning and Project staff	Director Infrastructure and Environmental Services	Infrastructure and Environment	Q2

ß	Objec	tive					
	1.2	Our community is embracing and inclusive of all cultures. Recreation facilities support our communities build on our strong community spirit, resilience and sense of belonging	es sporting, health and physic	al activity needs. We			
	Strate	Strategy					
P	Code	Description	Responsibility	Level of Influence			
	1.2.2	Identify, seek and obtain grant funding for various community social needs	Manager Community and Recreational Services	Control			

I Plan	Actio	ns 2023-2024				
	Code	Description	Measure	Responsible Function	Budget Function	Completion
Operational	1.2.2.1	Funding opportunities identified to provide community events and programs	 Australia Day Celebrations 2024 Seniors Festival 2024 International Women's Day 2024 Youth Week 2024 Spring Ridge Fitness Program 2024 	Community Development	Community Services	Annually

٩.	Obje	tive				
ß	1.2	Our community is embracing and inclusive of all cultures. Recreation facilities support our communitie build on our strong community spirit, resilience and sense of belonging	es sporting, health and physic	cal activity needs. We		
	Strate	Strategy				
P	Code	Description	Responsibility	Level of Influence		
	1.2.3	Deliver and support events and festivals that promote engaged citizenship and foster civic pride	Director Corporate and Community Services	Control, Influence		

	Actio	Actions 2023-2024								
	Code	Description	Measure	Responsible Function	Budget Function	Completion				
	1.2.3.1	Facilitate Australian Citizenship ceremonies, as required by Department of Home Affairs	No. of Citizenship Ceremonies held	Executive Services	Executive Services	Bi-annually				
onal Plan	1.2.3.2	Identify key partnerships to deliver engaged citizenship and foster civic pride	Werris Creek Community Garden	Library Services	Library Services	Q4				
Operational	1.2.3.3	Support the delivery of annual Anzac Day and other Commemorative Services	Commemoration services held	Executive Services	Executive Services	Q3				
Ō	1.2.3.4	Deliver or transition to support where possible, an annual program of community events aimed at celebrating and connecting the community	 Australia Day Celebrations 2024 Seniors Festival 2024 International Women's Day 2024 Youth Week 2024 Volunteer Open Day Event 2024 Military Tattoo 2024 	Community Development	Community Services	Annually				

ß	Obje	ective		
	1.2	Our community is embracing and inclusive of all cultures. Recreation facilities support our needs. We build on our strong community spirit, resilience and sense of belonging	communities sporting, health	and physical activity
	Stra	tegy		
P	Code	Description	Responsibility	Level of Influence
	1.2.4	Implement Recreation Strategy 2019-2030 actions	Director Infrastructure and Environmental Services	Control

ج	Actions 2023-2024							
	Code	Description	Measure	Responsible Function	Budget Function	Completion		
Operational Plan	1.2.4.1	Advance the implementation of Councils Recreation Strategy	 Upgrade lighting at Longfield Oval Progress replacement of Quirindi Aquatic Centre Assist the Quirindi Equitation Club in the development of a layout plan for their facility Separate vehicles, pedestrians, and equestrian facilities at Currabubula Rec Ground 	Director Infrastructure and Environmental Services	Infrastructure and Environment	Q4		

۵_	Obje	tive					
ß	1.3	Our health services meet our needs. Education services meets our needs and provide school, tertiary community	study and career pathways t	hat support the			
	Strate	Strategy					
P	Code	Description	Responsibility	Level of Influence			
	1.3.1	Advocate, facilitate and promote human services by working in partnership with philanthropic, local community groups and key departmental stakeholders across Education, Health, Recreation and Infrastructure portfolios	Manager Community and Recreational Services	Control, Influence			

Operational Plan	Actio	Actions 2023-2024								
	Code	Description	Measure	Responsible Function	Budget Function	Completion				
	1.3.1.1	Provide accredited childcare services to the Liverpool Plains community through the Eastside Long Day Care Centre	 Maintain accreditation as required Quality Improvement Plan reviewed 	Eastside Long Day Care Centre	Eastside Long Day Care Centre	Q2				
	1.3.1.2	Contractual obligations met for accredited services provided	1. Centrelink Services (Werris Creek) 2. Service NSW (Quirindi)	Library/ Customer Service Coordinator	Library/ Customer Service	Annually				
	1.3.1.3	Provide library services via the Central Northern Regional Library (CNRL) network	 1. CNRL Contractual obligations met 2. No. meetings 3. Collaboration on events/programs 4. Participation in training 	Library	Library	Annually				

<u>e</u>	Objec	tive		
ß	1.4	Our transport and telecommunications expand to improve support for our business, lifestyle and rem	ote working	
	Strate	еду		
P	Code	Description	Responsibility	Level of Influence
	1.4.1	Develop a local transport strategy that addresses needs of the community and liaise and partner with other government stakeholders to facilitate optimum, achievable transport outcomes	Director Infrastructure and Environmental Services	Influence, Concern

lan	Actio	Actions 2023-2024								
	Code	Description	Measure	Responsible Function	Budget Function	Completion				
Operational P	1.4.1.1	Advocate for the extension of rail services from Newcastle (Scone) to Tamworth to include a daily return service	 Facilitate meetings with local State member Seek meeting with NSW Minister Transport Seek meeting with NSW Trains 	General Manager	Executive Services	Q1				
	1.4.1.2	Complete replacement of timber bridges on Gurton Street and Bridge Road	Project milestones met	Director Infrastructure and Environmental Services	Infrastructure and Environment	Q1				

ß	Objective						
	1.4 Our transport and telecommunications expand to improve support for our business, lifestyle and remote working						
Ð	Strate	Strategy					
	Code	Description	Responsibility	Level of Influence			
	1.4.2	Maintain Council assets in accordance with asset management plans	Director Infrastructure and Environmental Services	Control			

Operational Plan	Actio	ns 2023-2024				
	Code	Description	Measure	Responsible Function	Budget Function	Completion
	1.4.2.1	Effective management of regional roads	 No. of km's of rehabilitated road per annum m² achieved through major maintenance 	Manager Civil Infrastructure	Works Maintenance & Construction	Annually
	1.4.2.2	Effective management of sealed local roads	 No. of km's of rehabilitated road per annum m² achieved through major maintenance 	Manager Civil Infrastructure	Works Maintenance & Construction	Annually
	1.4.2.3	Unsealed road re-sheeting undertaken	 No of km's of rehabilitated road per annum km's achieved in routine maintenance 	Manager Civil Infrastructure	Works Maintenance & Construction	Annually
	1.4.2.4	Develop routine maintenance program and incorporate assessment of building infrastructure renewal	 Pest Control Fire Inspection Test & Tag Air Conditioning Testing Carpet Cleaning Septic/Pump testing 	Manager Assets and Property	Assets and Property	Annually
	1.4.2.5	Undertake asset revaluations	Buildings and Land	Manager Assets and Property	Assets and Property	Q2
	1.4.2.6	Enhance asset management maturity levels to support decision making	 Capture asset data for updating Asset Management Plans Develop building asset condition processes and procedures 	Manager Assets and Property	Assets and Property	Annually

ß	Objective							
	1.4 Our transport and telecommunications expand to improve support for our business, lifestyle and remote working							
ď	Strate	Strategy						
	Code	Description	Responsibility	Level of Influence				
	1.4.3	Lobby for improved services and infrastructure, such as rail and road, and develop a regional strategy for improved services	General Manager	Control, Influence, Concern				

Code	Description	Measure	Responsible Function	Budget Function	Completion
1.4.3.*	Seek opportunities for external funding for Council maintained roads	Reduction in reporting infrastructure backlog ratio	Director Infrastructure and Environmental Services	Infrastructure and Environment	Annually
1.4.3.2	Liaise with State and Federal members to lobby for improved internet and telecommunications for the region	No. meetings participated	General Manager	Executive Services	Annually
1.4.3.3	Effective implementation of Councils Freight Strategy	 Opening access for higher productivity vehicles as identified in the strategy map Funding opportunities sought for Pine Ridge Mooki River bridge assessment Funding opportunities for Caroona Intersection of Williewarina and Coonabarabran roads Progress in planning by Transport New South Wales for the intersection the New England Hwy and Kamiloraoi Hwy Participate in Farm Gate access program with NSW State Government 	Director Infrastructure and Environmental Services	Infrastructure and Environment	Q4

ß	Objective						
	1.4 Our transport and telecommunications expand to improve support for our business, lifestyle and remote working						
	Strategy						
<u>a</u> .	Code	Description	Responsibility	Level of Influence			
D	1.4.4	Develop a strategic plan that encompasses all pedestrian facilities and coordinates investment to provide safe, convenient and connected active transport options and infrastructure	Director Infrastructure and Environmental Services	Control			

	Actions 2023-2024								
Operational Plan	Code	Description	Measure	Responsible Function	Budget Function	Completion			
	1.4.4.1	Undertake a review of Council's Pedestrian Access Mobility Plan (PAMP)	 Seek external funding Deliver actions within sourced funding 	Manager Assets and Property	Infrastructure and Environment	Q1			
	1.4.4.2	Develop a business case for the Kokoda Trail project between Werris Creek and Quirindi	Business plan developed only if external funding is procured	Director Infrastructure and Environmental Services	Infrastructure and Environment	Q4			

Outcome 2: Strong community, Council and business leadership

CSP - Objectives De		Delive	ery Program - Strategies
		2.1.1	Obtain funding for specific community projects and review current community funding arrangements
		2.1.2	Council facilitates community engagement
		2.1.3	Continue recognition events for volunteers and volunteer committees
		2.1.4	Provide funding to the community in an equitable and sustainable manner that delivers benefits for both Council and local people
		2.1.5	Commit to best practice community engagement initiatives including online platforms and other emerging technologies pursuant to applicable Office Local Government (OLG) Guidelines and responsive complaint management processes
		2.1.6	Ensure Community Engagement Policy aligns with social justice principles
2.1	Our Council, community and business leaders work together	2.1.7	Promote open and shared communication throughout the entire organisation and improve staff knowledge, practices and processes whilst investigating opportunities for traineeships
2.1	effectively	2.1.8	Provide strong direction for the community through the development and delivery of the Integrated Planning and Reporting (IP&R) Framework
		2.1.9	Operate in a financially responsible manner and improve long-term financial sustainability
		2.1.10	Provide systems and processes to identify and manage all risks of Council both operational and strategic.
		2.1.11	Develop a strong organisational culture and provide a contemporary, professional and safe work environment to attract, develop and retain a high-performing workforce
		2.1.12	Implement systems and processes to safeguard against business interruption from internal and external risks
		2.1.13	Service Delivery Reviews are undertaken to improve Councils financial sustainability
		2.1.14	Implement recommendations from the Disability Inclusion Action Plan (DIAP)

Liverpool Plains Shire Council | Delivery Program 2022-2026 and Operational Plan 2023-2024 | Page | 27

CSP - Objectives		Delive	Delivery Program - Strategies			
	Our leaders represent the	2.2.1	Complete, implement and deliver local strategies and plans			
2.2	diversity of our community	2.2.2	Implement VendorPanel across the organisation to drive efficiency in procurement and engage local suppliers			
2.3	We encourage our youth to	2.3.1	Council seeks to involve youth in decision making for Council			
	become involved in the community as the leaders of tomorrow	2.3.2	Council be an employee of choice for youth			
	We partner with State and Federal Government, the private	2.4.1	Demonstrate support of the State Emergency Service (SES), Volunteer Rescue Association (VRA) and Rural Fire Service (RFS) volunteers			
2.4	sector and community organisations in the provision of facilities and services	2.4.2	Meet all statutory requirements regarding development approval processes			

SP	Objective							
	2.1	Our Council, community and business leaders work together effectively						
	Strate	Strategy						
م	Code	Description	Responsibility	Level of Influence				
DP	2.1.1	Obtain funding for specific community projects and review current community funding arrangements	General Manager	Control				

Plan	Actions 2023-2024								
Operational Pla	Code	Description	Measure	Responsible Function	Budget Function	Completion			
	2.1.1.1	Maintain a register of grant-ready capital and operational projects	Project Register reviewed/quarterly	General Manager	Executive Services	Quarterly			

SP	Objective						
	2.1	Our Council, community and business leaders work together effectively					
	Strate	Strategy					
٩	Code	Description	Responsibility	Level of Influence			
DP	2.1.2	Council facilitates community engagement	General Manager	Control			

Operational Plan	Actio	Actions 2023-2024					
	Code	Description	Measure	Responsible Function	Budget Function	Completion	
	2.1.2.1	Council promotes and actively participates in the regions Local Advisory Groups	No. of meetings attended	Manager Community and Recreational Services	Community Services	Q4	

ß	Obje	Objective				
	2.1	2.1 Our Council, community and business leaders work together effectively				
	Strate	Strategy				
م	Code	Description	Responsibility	Level of Influence		
ЪР	2.1.4	Provide funding to the community in an equitable and sustainable manner that delivers benefits for both Council and local people	Manager Community Services	Control		

Operational Plan	Actio	Actions 2023-2024					
	Code	Description	Measure	Responsible Function	Budget Function	Completion	
	2.1.4.1	Administer the Community Funding Program (Events and Infrastructure)	 The program is advertised to local community groups All approved funding is acquitted 	Community Development	Community Services	Bi-annually	

ß	Obje	Objective				
	2.1	Our Council, community and business leaders work together effectively				
	Strat	Strategy				
6	Code	Description	Responsibility	Level of Influence		
	2.1.5	Commit to best practice community engagement initiatives including online platforms and other emerging technologies pursuant to applicable Office Local Government (OLG) Guidelines and responsive complaint management processes	General Manager	Control		

Operational Plan	Actions 2023-2024					
	Code	Description	Measure	Responsible Function	Budget Function	Completion
	2.1.5.1	Comprehensive review of Councils Community engagement strategy to encompass all types of engagement across Council	Community Engagement Policy to be adopted and implemented across Council	General Manager	General Manager	Q1

ß	Objec	tive					
	2.1	Our Council, community and business leaders work together effectively					
	Strate	Strategy					
P	Code	Description	Responsibility	Level of Influence			
	2.1.7	Promote open and shared communication throughout the entire organisation and improve staff knowledge, practices and processes whilst investigating opportunities for traineeships	Director Corporate and Community Services	Control			

Actio	Actions 2023-2024									
Code	Description	Measure	Responsible Function	Budget Function	Completion					
2.1.7.1	Develop an accessible, contemporary intranet which supports improved communication and work practices within the organisation	Intranet replacement project completed	Executive Services	General Manager	Q4					
2.1.7.2	Deliver an effective Customer Services program	 Revise Customer Service Charter No. of Customer Requests serviced Recognise and implement service enhancements 	Customer Service Coordinator	Business Support	Q4					
2.1.7.3	Manage Councils Governance obligations in line with Departmental requirements	 Identified open access information is published to Council's website Process Government Information (Public Access) Act (GIPA) applications in accordance with legislation Submit Councils GIPA statistics to the IPC Maintain Council's Delegations Register in line with legislative requirements Review and update Council's external policy register Review and update Council's internal policy register 	Governance and Risk Coordinator	Corporate Governance	Annually					

R	Objec	Objective						
	2.1	Our Council, community and business leaders work together effectively						
	Strate	Strategy						
P	Code	Description	Responsibility	Level of Influence				
	2.1.8	Provide strong direction for the community through the development and delivery of the Integrated Planning and Reporting (IP&R) Framework	Director Corporate and Community Services	Control				

	Actio	Actions 2023-2024								
	Code	Description	Measure	Responsible Function	Budget Function	Completion				
Operational Plan	2.1.8.1	Facilitate the effective delivery of the Operational Plan 2024-2025	 Prepare the draft 2024-2025 Budget Prepare the draft 2024-2025 Revenue Policy Prepare the draft 2024-2025 Fees and Charges Review Councils Long-Term Financial Plan Prepare the draft 2024-2025 Operational Plan Annual adoption of the Operational Plan by 30 Jun 24 	Financial Services/ Integrated Planning & Reporting	Finance	Q4				
Ope	2.1.8.2	Regularly monitor Delivery Program progress and performance against adopted plans, and provide updates to the community	Progress reports presented to Council mid-year and annually	Integrated Planning & Reporting	Finance	Bi-annually				

ß	Obje	Objective						
	2.1	Our Council, community and business leaders work together effectively						
	Strate	egy						
٩	Code	Description	Responsibility	Level of Influence				
đ	2.1.9	Operate in a financially responsible manner and improve long-term financial sustainability	Chief Financial Officer	Control				

	Actio	Actions 2023-2024								
Operational Plan	Code	Description	Measure	Responsible Function	Budget Function	Completion				
	2.1.9.1	Coordinate and produce the Annual Report 2022-2023, including the audited Financial Statements	 Audited statements signed and lodged by 31 Oct 23 Report adopted and provided to the Office of Local Government by 30 November 2023 	Financial Services/ Integrated Planning & Reporting	Finance	Annually				
	2.1.9.2	Monitor Council's progress against the financial strategy parameters as set out in the Long-Term Financial Plan	Financial Strategy parameters reported through the Quarterly Budget Review Statement	Financial Services	Finance	Quarterly				

S	Objec	tive					
	2.1	Our Council, community and business leaders work together effectively					
	Strate	Strategy					
٩	Code	Description	Responsibility	Level of Influence			
DP	2.1.10	Provide systems and processes to identify and manage all risks of Council both operational and strategic.	Director Corporate and Community Services	Control			

Operational Plan	Action	Actions 2023-2024								
	Code	Description	Measure	Responsible Function	Budget Function	Completion				
	2.1.10.1	Facilitate and coordinate Council Audit and Risk Program	 Facilitate a minimum of four meetings of Councils Audit, Risk and Improvement Committee Develop and implement a Risk Management Framework 	Governance and Risk Coordinator	Corporate Governance	Quarterly				
	2.1.10.2	Facilitate and coordinate Councils Continuous Improvement Program	 Participate in the StateWide Mutual Continuous Improvement Pathway (CIP) Programme Review the Internal Audit Program for the 2023- 24 financial year Facilitate Councils Service Delivery Plan's Facilitate and review Councils Business Continuity Plan 	Governance and Risk Coordinator	Corporate Governance	Annually				
	2.1.10.3	Deliver an effective Risk, Safety and Insurance program	 Facilitate regular meetings of the Work Health and Safety (WHS) Committee and Joint Consultative Committee (JCC) Operate the Work Health and Safety program Manage insurance renewal and claims 	Risk, Safety and Insurance Officer	Corporate Governance	Annually				

SP	Objec	tive		
	2.1	Our Council, community and business leaders work together effectively		
	Strate	Эду		
م	Code	Description	Responsibility	Level of Influence
DP	2.1.11	Develop a strong organisational culture and provide a contemporary, professional and safe work environment to attract, develop and retain a high-performing workforce	General Manager	Control

	Action	Actions 2023-2024								
	Code	Description	Measure	Responsible Function	Budget Function	Completion				
erational Plan	2.1.11.1	Implement the Business and Customer Systems Remediation Project	 Upgrade of core Finance and Planning software Rollout of Customer Request and Cemetery software Rollout of Corporate Planning software Rollout of integration to NSW Planning Portal 	Director Corporate and Community Services	Information Technology	Q4				
Opera	2.1.11.2	Deliver an effective Human Resources program	 Facilitate recruitment of vacant positions Deliver Councils Training program Facilitate regular meetings of Staff Consultative Committee 	Manager Human Resources	Human Resources	Annually				

ß	Objec	tive					
	2.1	Our Council, community and business leaders work together effectively					
	Strate	Strategy					
٩	Code	Description	Responsibility	Level of Influence			
DP	2.1.12	Implement systems and processes to safeguard against business interruption from internal and external risks	Director Corporate and Community Services	Control			

	Action	Actions 2023-2024								
	Code	Description	Measure	Responsible Function	Budget Function	Completion				
erational Plan	2.1.12.1	Deliver an effective Information Technology program	 Manage Councils managed services contract Plan and update Councils IT Business Continuity Plan and sub-plans Review Councils IT assets Develop a Technology Roadmap 	Director Corporate and Community Services	Information Technology	Q4				
Oper	2.1.12.2	Progress Councils Cyber Security maturity level	 Review and update the Agency Information Guide Undertake assessment for Councils Cyber Security maturity Facilitate training for key users to advance Councils Cyber Security maturity 	Director Corporate and Community Services	Information Technology	Q3				

ß	Objec	Objective						
	2.1	Our Council, community and business leaders work together effectively						
	Strate	Strategy						
PP	Code	Description	Responsibility	Level of Influence				
Δ	2.1.13	Service Delivery Reviews are undertaken to improve Councils financial sustainability	Director Corporate and Community Services	Control				

Operational Plan	Action	Actions 2023-2024								
	Code	Description	Measure	Responsible Function	Budget Function	Completion				
	2.1.13.1	Service Delivery review undertaken	1.Royal Theatre 2.Eastside Long Day Care Centre	Director Corporate and Community Services	Royal Theatre/ Eastside Long Day Care Centre	Q2				

SP	Objec	tive					
	2.1	Our Council, community and business leaders work together effectively					
	Strate	Strategy					
P	Code	Description	Responsibility	Level of Influence			
Δ	2.1.14	Implement recommendations from the Disability Inclusion Action Plan (DIAP)	Manager Community and Recreational Services	Control			

Operational Plan	Actions 2023-2024								
	Code	Description	Measure	Responsible Function	Budget Function	Completion			
	2.1.14.1	Improve accessibility to Council services and buildings	 Seek funding to upgrade Council buildings public access to computers Include disability inclusion considerations into facility design Review existing programs and services to identify greater opportunities for inclusion Deliver accessibility upgrades to Council offices 	Manager Community and Recreational Services	Community Services	Q4			

ß	Objec	tive					
	2.2	Our leaders represent the diversity of our community					
	Strate	Strategy					
ይ	Code	Description	Responsibility	Level of Influence			
G	2.2.2	Implement VendorPanel across the organisation to drive efficiency in procurement and engage local suppliers	Chief Financial Officer	Control, Influence			

Operational Plan	Actions 2023-2024								
	Code	Description	Measure	Responsible Function	Budget Function	Completion			
	2.2.2.1	Enhance Procurement practices	 Update the Contract Register on Council's website at the end of each quarter Develop procurement data analytics functionality Rollout procurement training across Council Enhance vendor partnerships with increased utilisation of VendorPanel 	Procurement	Chief Financial Officer	Quarterly			

ß	Objec	tive			
	2.3	We encourage our youth to become involved in the community as the leaders of tomorrow			
	Strategy				
٩ ٩	Code	Description	Responsibility	Level of Influence	
PP	2.3.1	Council be an employee of choice for youth	General Manager	Influence, Concern	

I Plan	Actio	ns 2023-2024				
	Code	Description	Measure	Responsible Function	Budget Function	Completion
Operational	2.3.1.1	Investigate options to involve youth in Council activities	 Demonstrate consultation with local youth groups Actively seek to engage young people in planning for Youth week activities and School Holiday Programs 	Communication and Media/ Community Development	Executive Services/ Community Services	Quarterly

ß	Objec	tive					
	2.4	We partner with State and Federal Government, the private sector and community organisations in th	ne provision of facilities and s	ervices			
	Strate	Strategy					
ፍ	Code	Description	Responsibility	Level of Influence			
DP	2.4.1	Demonstrate support of the State Emergency Service (SES), Volunteer Rescue Association (VRA) and Rural Fire Service (RFS) volunteers	Director Infrastructure and Environmental Services	Control			

an	Actio	ns 2023-2024				
al Pi	Code	Description	Measure	Responsible Function	Budget Function	Completion
Operational	2.4.1.1	Support Fire Rescue NSW, Rural Fire Service, State Emergency Service and Volunteer Rescue Association through the Emergency Services Levy	 Levy/paid Provide services to RFS in accordance with the service level agreement 	Director Infrastructure and Environmental Services	Emergency Services	Quarterly

SP	Objec	tive						
	2.4	We partner with State and Federal Government, the private sector and community organisations in th	ne provision of facilities and s	ervices				
	Strate	Strategy						
P	Code	Description	Responsibility	Level of Influence				
	2.4.2	Meet all statutory requirements regarding development approval processes	Director Infrastructure and Environmental Services	Control				

Operational Plan	Actio	ns 2023-2024				
	Code	Description	Measure	Responsible Function	Budget Function	Completion
	2.4.2.1	Provide planning information	 Respond to planning enquiries Issue of Planning Certificates and diagrams Issued within 5 days of receipt/>90% No. of development applications determined within timeframes >80% 	Manager Planning and Regulation	Infrastructure and Environment	Annually



CSP - Objectives

Delivery Program - Strategies

	Our infrastructure is well planned and maintained and maintained and will	3.1.1	Develop long-term strategies to plan and maintain current and future infrastructure
3.1		3.1.2	Develop Asset Management Plans in line with community priorities
	meet our needs now and, in the	3.1.3	Increase awareness of infrastructure responsibilities and costings
	future,	3.1.4	Collectively identify opportunities to source external expertise from other Government organisations and external businesses
3.2	We have access to affordable,	3.2.1	Ensure infrastructure is developed to provide quality water supplies that meet environmental regulations
	clean water supplies	3.2.2	Endorse best practice regulated operation of water and sewerage systems
	We actively manage impacts on our natural environment	3.3.1	Identify and benchmark waste management systems to ensure best practice and consistent fees
		3.3.2	Develop partnerships and manage waste effectively
		3.3.3	Continue our relationship with Northern Inland Regional Waste
3.3		3.3.4	Develop enforcement campaigns to ensure our natural environment is well managed
		3.3.5	Advocate for air quality monitoring
		3.3.6	Increase education on water conservation and practices
		3.3.7	Increase awareness of the environmental impact of poor waste management
		3.4.1	Identify and recognise a balance between mining and farming
3.4	Our local farming is sustainable	3.4.2	Encourage farmers to investigate value-adding opportunities for their business
		3.4.3	Advocate education and awareness in relation to land use practices
3.5	We protect our environment and reduce our environmental footprint	3.5.1	Council works in partnership with the NSW Government and industry to achieve the NSW Government's Net Zero Target

ß	Objec	Objective					
	3.1	Our infrastructure is well planned and maintained and will meet our needs now, and in the future					
	Strate	Strategy					
ይ	Code	Description	Responsibility	Level of Influence			
D	3.1.1	Develop long-term strategies to plan and maintain current and future infrastructure	Director Infrastructure and Environmental Services	Control			

	Actio	Actions 2023-2024								
Operational Plan	Code	Description	Measure	Responsible Function	Budget Function	Completion				
	3.1.1.1	Development of flood study for Werris Creek	Identify opportunities for external funding to complete action	Director Infrastructure and Environmental Services	Infrastructure and Environment	Q2				
	3.1.1.2	Review and develop Resourcing Strategies	 Asset Management Policy Asset Management Strategy Asset Management Plan – Aerodrome Asset Management Plan - Buildings and Recreation Asset Management Plan – Transportation Asset Management Plan - Water & Sewer Plant Replacement Program – Fleet Workforce Management Strategy 	Director Infrastructure and Environmental Services/ Manager Human Resources	Infrastructure and Environment/ Human Resources	Q4				
	3.1.1.3	Prepare site specific Operational Management Plans to ensure they are managed to community expectations	1.Plains Fitness Centre 2.Royal Theatre 3.Quirindi and Werris Creek Aquatic Centres	Recreation Services	Recreation Services	Q2				

<u>م</u>	Objec	Objective					
CSP	3.1	Our infrastructure is well planned and maintained and will meet our needs now, and in the future					
	Strate	Strategy					
ይ	Code	Description	Responsibility	Level of Influence			
D	3.1.3	Increase awareness of infrastructure responsibilities and costings	Director Infrastructure and Environmental Services	Control			

	Actio	Actions 2023-2024								
Operational Plan	Code	Description	Measure	Responsible Function	Budget Function	Completion				
	3.1.3.1	Publish costings for Quipolly Water Project delivery	Quipolly Water Project costings published once completed	Manager Water Services	Water Operations	Q1				
	3.1.3.2	Publish costings for the Willow Tree Landfill Project delivery	Willow Tree Landfill Project costings published once completed	Manager Civil Infrastructure	Waste Services	Q4				

SP	Objec	Objective					
	3.2	3.2 We have access to affordable, clean water supplies					
	Strate	Strategy					
٩ ٩	Code	Description	Responsibility	Level of Influence			
D	3.2.2	Endorse best practice regulated operation of water and sewerage systems	Manager Water Services	Control			

	Actio	Actions 2023-2024								
	Code	Description	Measure	Responsible Function	Budget Function	Completion				
Operational Plan	3.2.2.1	Implement best practice management plans	1.Liquid Trade Waste Plan 2.Pricing Plan 3.Developer Servicing Plan 4.Drought Demand Management	Manager Water Services	Water Operations/ Sewer Operations	Q1				
	3.2.2.2	Provision of potable water supplies	Maintain compliance to the Drinking Water Management System (DWMS)	Manager Water Services	Water Operations	Annually				
	3.2.2.3	Publish the Annual Dam Safety Report	Maintain compliance with the NSW Dam Safety Act 2015 and Regulation 2019	Manager Water Services	Water Operations	Annually				
	3.2.2.4	Operate the Sewage Treatment Plants in accordance with licence conditions	Maintain compliance with Wastewater Treatment Environmental Protection Licences (EPA)	Manager Water Services	Sewer Operations	Q1				

SP	Objec	Objective				
	3.3	3.3 We actively manage the impacts on our natural environment				
	Strate	Strategy				
P	Code	Description	Responsibility	Level of Influence		
	3.3.1	Identify and benchmark waste management systems to ensure best practice and consistent fees	Manager Civil Infrastructure	Control		

al Plan	Actio	Actions 2023-2024							
	Code	Description	Measure	Responsible Function	Budget Function	Completion			
Operation	3.3.1.1	Completion of the Waste Management Strategy program	 Completion of the Willow Tree Landfill Remediation of all existing landfills Construction of Quirindi Waste Transfer Station 	Manager Civil Infrastructure	Waste Management	Q4			

SP	Objec	Objective				
	3.3	3.3 We actively manage the impacts on our natural environment				
	Strate	Strategy				
P	Code	Description	Responsibility	Level of Influence		
	3.3.2	Develop partnerships and manage waste effectively	Manager Civil Infrastructure	Control		

an	Actions 2023-2024							
al Pl	Code	Description	Measure	Responsible Function	Budget Function	Completion		
Operation	3.3.2.1	Provision of Councils Waste management facilities	Contracts renewed for the operation of Councils Waste management facilities	Manager Civil Infrastructure	Waste Management	Q2		

SP	Objective					
	3.3	We actively manage the impacts on our natural environment				
	Strate	Strategy				
P	Code	Description	Responsibility	Level of Influence		
	3.3.7	Increase awareness of the environmental impact of poor waste management	Manager Civil Infrastructure	Control, Influence		

nal Plan	Actio	ns 2023-2024				
	Code	Description	Measure	Responsible Function	Budget Function	Completion
Operation	3.3.7.1	Develop and implement Waste Management education programs	No. of programs delivered	Manager Civil Infrastructure	Waste Management	Q1

ß	Obje	ctive					
	3.4	Our local farming is sustainable					
	Strate	Strategy					
P	Code	Description	Responsibility	Level of Influence			
	3.4.1	Identify and recognise a balance between mining and farming	General Manager	Concern			

al Plan	Actio	ns 2023-2024				
	Code	Description	Measure	Responsible Function	Budget Function	Completion
Operation	3.4.1.1	Advocate for sustainable farming and mining practices within the shire	Facilitate meetings with State and Federal members	General Manager	Executive Services	Q1

ß	Objec	tive					
	3.4	Our local farming is sustainable					
	Strate	Strategy					
P	Code	Description	Responsibility	Level of Influence			
	3.4.2	Encourage farmers to investigate value-adding opportunities for their business	Director Infrastructure and Environmental Services	Control, Influence			

nal Plan	Actio	ns 2023-2024				
	Code	Description	Measure	Responsible Function	Budget Function	Completion
Operation	3.4.2.1	Provide and promote information on planning changes to farm-stay accommodation for agritourism	 Promotions undertaken No. of farm-stay accommodation Development Assessments received 	Infrastructure and Environment	Planning & Development	Annually

SP	Objec	tive				
	3.5	We protect our environment and reduce our environmental footprint				
	Strate	Strategy				
P	Code	Description	Responsibility	Level of Influence		
	3.5.1	Council works in partnership with the NSW Government and industry to achieve the NSW Government's Net Zero Target	Director Infrastructure and Environmental Services	Influence, Concern		

	Actio	ns 2023-2024				
ational Plan	Code	Description	Measure	Responsible Function	Budget Function	Completion
	3.5.1.1	Delivering renewable energy solutions across Council facilities	1.Kw. of solar installed 2.LED bulb replacement	Director Infrastructure and Environmental Services	Infrastructure and Environment	Q4
Oper	3.5.1.2	Electric vehicle charging stations installed within the shire in accordance with the NSW Governments Electric Vehicle Strategy	1.External funding received 2.No. of charging stations installed	Director Infrastructure and Environmental Services	Infrastructure and Environment	Q4



CSP - Objectives

Delivery Program - Strategies

4.1	Our agricultural economy is thriving, and we must pursue secondary industry to support all potential growth areas across the broader regional economy	4.1.1	Advocate for employment opportunities within the Shire
	We grow our population, diversity and employment opportunities	4.2.1	Utilise membership of Namoi Unlimited to advocate a whole-of-region approach to economic and business development
4.2		4.2.2	Review existing business, infrastructure and industries to identify opportunities to value-add
		we must pursue dustry to support growth areas across egional economy4.1.1Advocate for employment opportunities within the Shirepopulation, employment4.2.1Utilise membership of Namoi Unlimited to advocate a whole-of-region approach to economic and business development4.2.2Review existing business, infrastructure and industries to identify opportunities to value-add 4.2.3tres are attractive laces. We foster al and business built on our local4.3.1Review Local Environment Plan (LEP) and Development Control Plan (DCP)reflects the ur towns and enables future We develop our munity to support dium-sized remote working4.4.1Actively promote cultural, community and recreational facilities	
4.3	Our town centres are attractive	4.3.1	Review Local Environment Plan (LEP) and Development Control Plan (DCP)
	and vibrant places. We foster new residential and business development built on our local strengths	4.3.2	Identify opportunities and lobby to reduce red tape to make investments viable in our Shire
4.4	Our planning reflects the diversity of our towns and villages and enables future development. We develop our business community to support small and medium-sized business and remote working	4.4.1	Actively promote cultural, community and recreational facilities
4.5	We develop our visitor economy	4.5.1	Visitor Economy Strategy implemented

ß	Objec	Objective						
	4.1	Our agricultural economy is thriving, and we must pursue secondary industry to support all potential economy	growth areas across the broa	der regional				
	Strate	Strategy						
<u>م</u>	Code	Description	Responsibility	Level of Influence				
DP	4.1.1	Advocate for employment opportunities within the Shire	General Manager	Concern				

al Plan	Actio	ns 2023-2024				
	Code	Description	Measure	Responsible Function	Budget Function	Completion
Operational	4.1.1.1	Advocate for industry and employment development opportunities arising from the State Government's Namoi Regional Job Precinct	Identify regional employment opportunities	General Manager	Executive Services	Q1

ß	Objective						
	4.2	We grow our population, diversity and employment opportunities					
	Strategy						
P	Code	Description	Responsibility	Level of Influence			
Δ	4.2.1	Utilise membership of Namoi Unlimited to advocate a whole-of-region approach to economic and business development	General Manager	Influence			

al Plan	Actions 2023-2024							
	Code	Description	Measure	Responsible Function	Budget Function	Completion		
Operational	4.2.1.1	Council actively participates in the Namoi Joint Organisation (JO)	No. of meetings attended	General Manager	Executive Services	Annually		

SP	Obje	tive					
	4.2	We grow our population, diversity and employment opportunities					
	Strate	Strategy					
٩ ٩	Code	Description	Responsibility	Level of Influence			
Ъ	4.2.2	Review existing business, infrastructure and industries to identify opportunities to value-add	Director Infrastructure and Environmental Services	Control			

Operational Plan	Actio	Actions 2023-2024							
	Code	Description	Measure	Responsible Function	Budget Function	Completion			
	4.2.2.1	Deliver the Werris Creek Industrial Precinct Upgrade	Project milestones met	Director Infrastructure and Environmental Services	Works Maintenance & Construction	Q4			

SP	Objec	tive			
	4.2	We grow our population, diversity and employment opportunities			
	Strategy				
ē.	Code	Description	Responsibility	Level of Influence	
DP	4.2.3	Undertake a targeted campaign to attract new residents to the shire	General Manager	Influence, Concern	

al Plan	Actio	Actions 2023-2024								
	Code	Description	Measure	Responsible Function	Budget Function	Completion				
Operational	4.2.3.1	Development and distribution of New Residents Packs	No. of packs issued	General Manager	Executive Services	Annually				

ß	Obje	tive		
	4.3	Our town centres are attractive and vibrant places. We foster new residential and business developm	ent built on our local strength	IS
	Strate	Эду		
ፍ	Code	Description	Responsibility	Level of Influence
6	4.3.1	Review Local Environment Plan (LEP) and Development Control Plan (DCP)	Director Infrastructure and Environmental Services	Control

Operational Plan	Actions 2023-2024							
	Code	Description	Measure	Responsible Function	Budget Function	Completion		
	4.3.1.1	Review Councils Planning controls	 Finalise and adopt the Growth Management Strategy Review and amend the Local Environment Plan as required Review and update the Development Control Plan 	Manager Planning and Regulation	Infrastructure and Environment	Annually		

SP	Objec	tive					
	4.3	Our town centres are attractive and vibrant places. We foster new residential and business developm	ent built on our local strength	IS			
	Strate	Strategy					
ፍ	Code	Description	Responsibility	Level of Influence			
DP	4.3.2	Identify opportunities and lobby to reduce red tape to make investments viable in our Shire	Director Infrastructure and Environmental Services	Influence			

al Plan	Actio	Actions 2023-2024								
	Code	Description	Measure	Responsible Function	Budget Function	Completion				
Operational	4.3.2.1	Engage in current legislative issues	 Make submissions to legislative reviews Engage in workshops/forums/conferences 	Manager Planning and Regulation	Infrastructure and Environment	Annually				

SP	Obje	ctive		
	4.4	Our planning reflects the diversity of our towns and villages and enables future development. We dev and medium-sized business and remote working	elop our business community	/ to support small
	Strate	egy		
ፍ	Code	Description	Responsibility	Level of Influence
DP	4.4.1	Actively promote cultural, community and recreational facilities	Manager Community Services	Influence

al Plan	Actio	Actions 2023-2024								
	Code	Description	Measure	Responsible Function	Budget Function	Completion				
Operational	4.4.1.1	Empower communities to deliver arts and cultural activities which increases the liveability of Liverpool Plains (Arts and Cultural Plan)	 No. of partnerships No. of participants in public art projects No. of participants in creative pathways projects 	Community Development	Community Services	Q4				

ß	Obje	tive				
	4.5	We develop our visitor economy				
	Strate	Strategy				
ē.	Code	Description	Responsibility	Level of Influence		
Ð	4.5.1	Visitor Economy Strategy implemented	General Manager	Control, Influence, Concern		

nal Plan	Actio	Actions 2023-2024							
	Code	Description	Measure	Responsible Function	Budget Function	Completion			
Operation	4.5.1.1	Ongoing liaison with each village to determine when signature events are being held	1.No. of meetings with village groups 2.No. of partnership projects	Manager Community and Recreational Services	Community Services	Annually			



Financial Information

As part of Council's Operational Plan, a detailed breakdown of Council's finances helps to give context to the planned projects and activities as well as Council's proposed capital spending. This data details the funding required for Council's services and functions for the 2023-2024 financial year to achieve the objectives and strategies set out in the Community Strategic Plan.

Projected Income Statement 2023-2024 (4-year period)

*Consolidated Funds	2023- 2024 Proposed	2024- 2025 Forecast	2025- 2026 Forecast	2026- 2027 Forecast
Income:	\$'000	\$'000	\$'000	\$'000
Rates and annual charges	(14,688)	(15,004)	(15,327)	(15,659)
Fees and charges	(5,705)	(6,029)	(6,341)	(6,667)
Interest and investments	(557)	(388)	(310)	(311)
Other revenue	(479)	(491)	(503)	(515)
Grants and contributions – operating	(13,681)	(9,090)	(9,274)	(9,463)
Grants and contributions – capital	(32,672)	(8,261)	(1,722)	(1,355)
Total income from continuing operations	(67,782)	(39,263)	(33,477)	(33,970)
Expenses:				
Employee costs	10,568	10,648	10,721	10,986
Borrowing costs	666	650	623	600
Materials and contracts	13,227	10,060	10,198	10,527
Depreciation	13,159	13,397	13,498	13,600
Other expenses	694	712	729	748
Total expenses from continuing operations	38,314	35,467	35,769	36,461
Net operating result from continuing operations	29,468	3,796	(2,292)	(2,491)
Net operating result before capital items	(3,204)	(4,465)	(4,014)	(3,846)

*General Fund	2023- 2024	2024- 2025	2025- 2026	2026- 2027
Income:	Proposed	Forecast	Forecast	Forecast
	\$'000 (10,948)	\$'000 (11.227)	\$'000 (11,513)	3'000 (11,806)
Rates and annual charges		(11,227)	,	, ,
Fees and charges	(4,286)	(4,422)	(4,533)	(4,646)
Interest and investments	(150)	(151)	(153)	(154)
Other revenue	(479)	(491)	(503)	(515)
Grants and contributions – operating	(13,681)	(9,090)	(9,274)	(9,463)
Grants and contributions – capital	(23,113)	(3,402)	(1,365)	(1,315)
Total income from continuing operations	(52,657)	(28,783)	(27,341)	(27,899)
Expenses:				
Employee costs	9,323	9,372	9,413	9,646
Borrowing costs	24	25	22	20
Materials and contracts	11,687	8,503	8,618	8,923
Depreciation	11,245	11,285	11,288	11,290
Other expenses	694	712	729	748
Total expenses from continuing operations	32,973	29,897	30,070	30,627
Net operating result from continuing operations	19,684	(1,114)	(2,729)	(2,728)
Net operating result before capital items	(3,429)	(4,516)	(4,094)	(4,043)

Liverpool Plains Shire Council | Delivery Program 2022-2026 and Operational Plan 2023-2024 | Page | 65

Water Fund	2023- 2024 Proposed	2024- 2025 Forecast	2025- 2026 Forecast	2026- 2027 Forecast
Income:	\$'000	\$'000	\$'000	\$'000
Rates and annual charges	(2,334)	(2,335)	(2,336)	(2,337)
Fees and charges	(1,244)	(1,428)	(1,624)	(1,833)
Interest and investments	(156)	(86)	(56)	(56)
Other revenue	0	0	0	0
Grants and contributions – operating	0	0	0	0
Grants and contributions – capital	(4,715)	(15)	(332)	(15)
Total income from continuing operations	(8,449)	(3,864)	(4,348)	(4,241)
Expenses:				
Employee costs	935	958	982	1,007
Borrowing costs	642	626	601	580
Materials and contracts	969	950	936	922
Depreciation	1,339	1,523	1,561	1,600
Other expenses	0	0	0	0
Total expenses from continuing operations	3,886	4,057	4,080	4,109
Net operating result from continuing operations	4,565	(193)	268	132
Net operating result before capital items	(151)	(208)	(64)	117

Sewer Fund	2023- 2024 Proposed	2024- 2025 Forecast	2025- 2026 Forecast	2026- 2027 Forecast
Income:	\$'000	\$'000	\$'000	\$'000
Rates and annual charges	(1,406)	(1,441)	(1,478)	(1,516)
Fees and charges	(175)	(179)	(184)	(189)
Interest and investments	(251)	(151)	(101)	(101)
Other revenue	0	0	0	0
Grants and contributions – operating	0	0	0	0
Grants and contributions – capital	(4,844)	(4,844)	(25)	(25)
Total income from continuing operations	(6,676)	(6,615)	(1,788)	(1,831)
Expenses:				
Employee costs	310	318	326	334
Borrowing costs	0	0	0	0
Materials and contracts	570	607	644	682
Depreciation	575	589	649	710
Other expenses	0	0	0	0
Total expenses from continuing operations	1,455	1,514	1,619	1,726
Net operating result from continuing operations	5,221	5,101	169	105
Net operating result before capital items	377	257	144	80

Projected Cashflow Statement 2023-2024 (4-year period)



Consolidated Funds	2023-2024 Proposed	2024-2025 Forecast	2025-2026 Forecast	2026-2027 Forecast
Cash flows from Operating Activities	\$'000	\$'000	\$'000	\$'000
Receipts:				
Rates and Annual Charges	14,555	14,928	15,249	15,577
User charges and fees	6,005	6,339	6,658	6,993
Investment and interest revenue received	557	388	310	311
Grants and Contributions Other	46,353 5,252	17,351	10,996	10,818
	5,252	5,127	2,355	2,216
Payments:	10,568	10 6 4 9	10,721	10.986
Employee benefits and on-costs Materials and Contracts	12,637	10,648 13,235	11,261	11,450
Borrowing Costs	666	650	623	600
Other	743	761	781	800
Net cash provided (or used in) operating activities	48,108	18,838	12,183	12,079
Cash flows from Investing Activities				
Payments:				
Purchase of infrastructure, property, plant & equipment	53,178	20,432	12,351	12,272
Net cash provided (or used in) investing activities	(53,178)	(20,432)	(12,351)	(12,272)
Cash flows from Financing Activities				
Receipts:				
Proceeds from borrowing and advances	0	0	0	0
Payments:				
Repayment of borrowings and advances	286	410	431	451
Net cash flow provided (or used in) financing activities	(286)	(410)	(431)	(451)
Net increase/(decrease) in cash and cash equivalents	(5,356)	(2,004)	(599)	(644)
Plus: Cash and cash equivalents and investments - beginning of year	28,526	23,170	21,166	20,567
Cash and cash equivalents and investments - end of the year	23,170	21,166	20,567	19,923

Liverpool Plains Shire Council | Delivery Program 2022-2026 and Operational Plan 2023-2024 | Page | 67

Projected Statement of Financial Position 2023-2024 (4-year period)

	2023-2024 Proposed	2024-2025 Forecast	2025-2026 Forecast	2026-2027 Forecast
Assets	\$'000	\$'000	\$'000	\$'000
Current Assets				
Cash and Cash Equivalents	23,170	21,166	20,567	19,923
Receivables	1,421	1,497	1,575	1,657
Other Assets	586	0	0	0
Total Current Assets	25,177	22,663	22,142	21,580
Non-Current Assets				
Infrastructure, property, plant & equipment	623,124	636,318	643,381	650,525
Investment Property	600	600	600	600
Other Non-Current Assets	250	125	0	0
Total Non-Current Assets	623,974	637,043	643,981	651,125
Liabilities				
Current Liabilities				
Payables	3,673	1,590	1,458	1,480
Borrowings	286	410	431	451
Provisions	1,893	1,855	1,818	1,782
Total Current Liabilities	5,852	3,855	3,707	3,713
Non-Current Liabilities				
Borrowings	10,558	10,272	9,862	9,430
Provisions	12,901	13,222	13,554	13,893
Total Non-Current Liabilities	23,459	23,494	23,416	23,323
Net Assets	619,841	632,355	639,000	645,669
Equity				
Retained Earnings	271,129	274,925	272,634	270,144
Revaluation Reserve				
	348,712	357,430	366,366	375,525
Total Equity	619,841	632,355	639,000	645,669



Liverpool Plains Shire Council | Delivery Program 2022-2026 and Operational Plan 2023-2024 | Page | 68

Capital Works Program 2023 – 2024

Asset Class	New or Renewal	Budget
Buildings		'\$000
Chamber Building - Disability Toilet	New	220
Chamber Building - Renew part of Roof	Renew	160
Building Renewals - General	Renew	30
Plains Fitness Centre - Security and Upgrade	New	68
Quirindi Sporting Hub Precinct (Old Tennis Club House)	Renew	291
Energy Saving Equipment (Revolving Green Fund)	New	50
Showground - Clubroom	New	100
Werris Creek Pool - Storage Shed and Bush Kitchen	New	40
Summerhill Lodge - upgrade unit internals	Renew	30
Willow Tree - Toilet Block	Renew	20
Fixtures, Fittings and Furniture	Renew	10
Buildings Total		1,019

Transport Infrastructure		'\$000
Regional Roads	Renew	2,153
Rural Sealed Roads	Renew	4,289
Rural Unsealed Roads	Renew	367
Urban Sealed Roads	Renew	1,000
Werris Creek Industrial Precinct Southern Access	New	12,579
Kerb and Gutter Renewal	Renew	500
Wallabadah Street Lighting Upgrade	Renew	46
Gurton Street Bridge	Renew	524
Bridge Road Bridge	Renew	423
Footpath Renewals	Renew	35


Asset Class	New or Renewal	Budget
Stormwater Drainage Renewal	Renew	50
Transport Infrastructure Total		21,966
Non-Infrastructure Assets		'\$000
Plant Renew	Renew	850
Business & Customer System Remediation Project	Renew	300
Computer & IT equipment renewals	Renew	50
Waste Management Strategy	New	2,000
Non-Infrastructure Assets Total		3,200
Community Facilities		'\$000
Park Embellishment Renewal	Renew	25
Quirindi Pool Replacement	Renew	4,636
Longfield Oval 1 & 2 Lighting Upgrade	Renew	548
Werris Creek Swimming Pool - Solar Heating (Bird Proof)	Renew	50
Werris Creek Swimming Pool - Accessibility Lift	Renew	20
Other Structure Renewals	Renew	400
Community Facilities Total		5,679

31,864

General Fund Total

Asset Class	New or Renewal	Budget
Water Infrastructure		'\$000
Quipolly Water Project	New	6,000
Telemetry Inputs	Renew	20
Water Main Replacement	Renew	206
Reservoir Roof Replacement	Renew	20
Water Quality Monitoring Equipment	Renew	15
Village Bore Replacement program	Renew	934
Spring Ridge Pressure Boost Pump Station and Pipeline	Renew	100
Automated Water Meter Rollout - replacement meter components	Renew	660
Automated Water Meter Rollout - automated component	New	324
Water Technical Equipment	New	16
Wallabadah Drought Augmentation	New	245
Water Infrastructure Total		8,540

Asset Class	New or Renewal	Budget
Sewer Infrastructure		'\$000
Werris Creek STP renewal	Renew	1,378
Wastewater Network Renewals	Renew	425
Sewer Flow & Quality Monitoring	Renew	27
Quirindi WWTP	New	6,119
Quirindi WWPS 1 Upgrade	New	178
Werris Creek SPS renewal	Renew	113
Werris Creek SPS Upgrade	New	15
Installation of Solar	New	20
Sewer Infrastructure Total		8,275



Budget by Functions 2023-2024

	Inco	ome	Expe	enses	Asset		Inc	ome	Expe	enses	Asset
Budget Program	Opex \$'000	Capex \$'000	Opex \$'000	Capex \$'000	Depr \$'000	Budget Program	Opex \$'000	Capex \$'000	Opex \$'000	Capex \$'000	Depr \$'000
General Purpose	(12,484)	0	(312)	0	0	Swimming Centres	(50)	(4,636)	950	4,746	376
Elected Member	0	0	144	0	0	Public Cemeteries	(130)	0	169	0	16
Economic Development	(40)	0	129	0	0	Aerodromes	(14)	0	159	0	98
Executive Services	0	0	791	0	0	Parks and Reserves	(15)	0	618	45	191
Corporate Governance	0	0	501	0	0	Street Cleaning	0	0	51	0	0
Human Resources Customer Service	(36) 0	0	530 325	0	0	Works - Maintenance & Construction	(12,665)	(15,885)	16,807	22,879	7,892
Work Health & Safety	0	0	0	0	0	Promotion & Tourism	(25)	0	131	0	6
Commercial Property	(200)	0	259	30	66	Library	(106)	0	563	0	68
Caravan Parks	0	0	26	0	24	Recreational Centre	(130)	(68)	267	68	79
Information Technology	0	0	914	350	44	Royal Theatre	(3)	0	72	0	27
Administration - Planning & Development	(221)	(115)	859	0	0	Arts & Cultural - Community Service	(63)	0	302	0	2
Weeds Division	(70)	0	240	0	0	Military Tattoo	0	0	25	0	0
Waste Services	(1,961)	(1,150)	1,612	2,000	32	Day Care Centre	(751)	0	750	0	12
Emergency Services	(239)	0	1,479	0	552	Finance	(28)	0	1,098	0	0
Animal Control	(5)	0	124	0	4	Records	0	0	81	0	0
Building Programs	(3)	(220)	887	470	234	RMS Agency	(163)	0	165	0	1
Administration -		(220)		170	201	Stores	0	0	94	0	0
Infrastructure & Environmental	0	0	910	0	0	General Fund Total	(29,546)	(23,113)	32,975	31,927	11,244
Depot	0	0	176	0	54	Water Operations	(3,734)	(4,715)	3,886	8,847	1,339
Plant Fund	0	0	208	0	1,099	Sewer Operations	(1,832)	(4,844)	1,455	8,274	575
Sporting Grounds	(23)	(1,039)	468	1,239	176	All Funds Total	(35,112)	(32,672)	38,316	49,048	13,158
Racecourse/Showgrounds	(121)	0	403	100	185		(,)	(,)			

Showground Pavilion, Quirindi

Revenue Policy

Summary

Liverpool Plains Shire Council utilises a variety of sources to generate income to deliver a wide range of services for the local community. These include statutory and user-pays charges.

Following are a series of statements that explain each major area of Council's revenue base:

- Statement of Rating Structure
- Statement of Charges
- Statement of Fees
- Statement of Pricing Methodology
- Statement of Charges for Work by Council on Private Land
- Statement of Borrowings

Current Year Rate Increase

The 2023-2024 budget is based on the approved Rates Variation determined by the Independent Pricing and Regulatory Tribunal (IPART). Council's temporary rates variation of approximately 14.4% will expire on 30 June 2023. Council has now received a permanent rate variation of 18.1%. The effect of this rate variation will increase Council's revenue from rates to approximately 4%. An estimated gross ordinary rate income of \$9.39 million is to be raised in 2023-2024.

The breakdown of estimated ordinary rate income and number of properties per category is as follows:

Ordinary Rates	Number of Assessments	Gross rate yield 2023-2024 \$'000
Residential	2990	2,787
Business	279	659
Farmland	1017	5,407
Mining	3	537
Total	4,289	9,390

Statement of Rating Structure

Rates are an important source of funds representing 26% of Council's operating revenue. In NSW, council rates are levied based on land valuations (unimproved capital value) supplied by the Office of the Valuer General. These valuations are reviewed every 3 years as part of a process termed General Revaluation. Council has received the latest valuations for 2022 and have utilised the new valuations to levy the 2023-2024 rates. It is important to note that regardless of changes in the land valuations for existing properties, the actual total amount of rates income a council may levy is limited by rate pegging, where the Independent Pricing and Regulatory Tribunal (IPART) determines annually the allowable increase in the total pool of Council's rates.

Rating Structure

Council has adopted the categories of land as set out in Section 514 of the Local Government Act 1993 for levying the following:

- Residential
- Business
- Farmland
- Mining

These categories are defined in Sections 515 and 518 of the Local Government Act 1993. Council has further sub-categorised land in accordance with Section 529 of the Local Government Act 1993 to distribute the rate burden more equitably within the Shire.

Section 529 of the Act states that properties may be further categorised into one of Council's rating subcategories, to allow a fair and equitable distinction for levying of rates. Currently, Council has the following rating sub-categories:

- Residential Quirindi & Werris Creek
- Residential Rural
- Residential Villages
- Business
- Business Quirindi, Premer, Spring Ridge, Wallabadah and Werris Creek
- Business Villages
- Farmland
- Mining
- Mining Coal

Councils detailed Rating Category - Definitions document is available on our website or alternatively a copy is available for viewing at Councils offices at 60 Station Street, Quirindi.

Instalments

Rates and charges can be paid by either quarterly instalments or a single instalment. The 2023-2024 due dates for these instalments are as follows:

- 1st instalment or payment in full 31 August 2023
- 2nd instalment 30 November 2023
- 3rd instalment 28 February 2024
- 4th instalment 31 May 2024

Where a due date falls on a weekend, it is Council's practice to extend the payment date to the first working day after the due date.

Interest Charge

Council will apply the maximum interest rate for this financial year In accordance with section 566 of the Act, Council charges interest on all rates and charges that remain unpaid after they become due and payable. Rates and charges become payable one month after the date of service of the rates notice, unless a person elects to pay the rates and charges by instalments. Where a person elects to pay by instalments, rates and charges become payable on the due date of the instalment

Pensioner Rebates

Eligible pensioners who own and occupy a rateable property may be entitled to a pensioner rebate. Persons in receipt of certain classes of pensions are eligible for a mandatory maximum rebate of \$250 per annum. This rebate is funded by both Council and the NSW State Government, 45% and 55% respectively. Owners who become eligible pensioners during the year may be entitled to a pro-rata rebate of their rates, calculated on a quarterly basis. Rebates are also reversed on a quarterly basis when owners become ineligible for the rebate.

Valuation of Land

The applicable unimproved capital value of the land value for rating purposes is supplied by the Office of the Valuer General. The Valuation of Land Act 1916 requires Council to levy rates using the most recent land values supplied to Council as at 1 July 2022. Revised land valuations are usually supplied to Council every 3 years as part of a process termed 'General Revaluation'.

The 2023-2024 rates have been determined using the latest available property values with a base date of 1 July 2022.



Rating Category	Sub- Category	Number of Assessments	Ad Valorem cents in \$	Base \$ Amount	Base Amount % of Yield	Est. Total Rate Income \$
	Quirindi	1239	0.00556516	378	41.03%	1,141,340
	Rural	527	0.00501001	378	28.03%	710,610
Residential	Villages	541	0.00599985	378	49.28%	414,952
	Werris Creek	683	0.00829862	378	49.60%	520,512
	Ordinary	21	0.01308001	500	33.72%	31,135
	Quirindi	157	0.02305129	500	16.81%	467,042
	Premer	7	0.02580000	500	46.32%	7,556
Business	Villages	51	0.01303001	500	27.40%	93,069
	Spring Ridge	7	0.02580000	500	44.56%	7,854
	Wallabadah	6	0.01303001	500	33.53%	8,947
	Werris Creek	30	0.01523015	500	34.51%	43,470
Farmland		1017	0.00180051	500	9.40%	5,406,972
N.4	Mining	2	0.02985213	2,500	19.40%	25,77
Mining	Coal	1	0.01765500	2,500	0.49%	510,964

Ordinary Rates Permissible Income – 2023-2024

Note - Individual assessments will vary depending on land values and categories of each property

Statement of Charges

Waste Management Service Charges

In accordance with sections 496 and 501 of the Local Government Act, Council will levy an annual charge for the provision of both domestic and commercial waste management services on each rateable and non-rateable property having access to these services. The proposed charges for 2023-2024 are outlined below:

Charge Type	2023- 2024 Charge \$
Residential Domestic	
Tip Facility Charge	105
Domestic Waste Management Charge	453
Residential Unoccupied	
Tip Facility Charge	105
Domestic Waste Management Charge	72
Business Occupied	
Tip Facility Charge	105
Commercial Waste Management Charge	453
Additional Services	
240 Litre Fortnightly Co-Mingled Recycling Service (Per annum)	159
240 Litre Weekly Mobile Garbage Bin Service (Per annum)	318



Water Supply Service Charges

In accordance with sections 501 and 502 of the Act, Council will levy a charge on all properties connected to or capable of being connected to Council's water supply systems. The annual charge for the normal residential connection has reduced, however the water usage charges have increased to align with Council's user pay principles.


The proposed charges for 2023-2024 are outlined below:

Water Service Charges	Access Charge \$ 2023-2024	Quarterly Step Usage \$ - up to 75kL	Quarterly Step Usage \$ - over 75kL
Vacant Lots Unoccupied	763	2.52	3.18
20mm	763	2.52	3.18
25mm	1,140	2.52	3.18
32mm	1,650	2.52	3.18
40mm	2,050	2.52	3.18
50mm	3,205	2.52	3.18
80mm	8,200	2.52	3.18
100mm	12,800	2.52	3.18
Quipolly Dam Raw Water Access Charge - 20mm	815	1.10	1.40

Other Charges	Access Charge \$ 2023-2024	Usage \$ Per kL
Recreational Usage	Variable Meter Size	1.90
Quirindi Retirement Home - Eloura	Variable Meter Size	1.90



Liverpool Plains Shire Council | Delivery Program 2022-2026 and Operational Plan 2023-2024 | Page | 78



Sewer Service Charges

In accordance with sections 501 and 502 of the Act, Council will levy a charge on all consumers connected to, or capable of being connected to Council's sewer systems for sewer services. The proposed charges for 2023-2024 are outlined below:

Sewer Service Charges	Access Charge \$ 2023-2024	Usage Charge \$ 2023-2024
Vacant Lots Unoccupied	680	0
20mm	680	0
25mm	680	0

Non-Residential Standard Charge	Access Charge \$ 2023-2024	Usage Charge \$ 2023-2024
20mm	450	2.27
25mm	680	2.27
32mm	1,010	2.27
40mm and over	1,540	2.27

Statement of Fees

Consistent with section 608 of the Local Government Act, Council levies a range of annual fees and charges. The income from these fees and charges help us to provide services, facilities and infrastructure for our community.

Fees and charges encompass the following:

- Regulatory functions of the Council under the Local Government Act 1993, Chapter 7
- Services provided on an annual basis under Section (s501)
- Charge for actual use of a service (s502)
- Fees for any service provided (s608)
- Annual charges for use of public places (s611)

The fees and charges reflect our pricing policy and are in a separate document, available on Council's website.

In determining a pricing structure for 2023-2024, the general nature of the types of services, products or commodities have been assessed in relation to current charges, GST and inflationary costs. Pricing structures provide revenue from particular services but have regard for limitations imposed by public accountability issues and community service obligations.

Statement of Pricing Methodology

Council consistently updates and applies the equitable pricing methodology throughout the organisation to service delivery areas. Council supports the user pays principle in the assessment and levying of fees and charges, acknowledging the need for supplementation from Council at times due to Community Service Obligations.

All fees and charges levied that are subject to Goods and Services Tax (GST) are recorded as such in the Schedule of Fees and Charges. Division 81 of the GST legislation details those fees that are exempt from GST, and these fees do not include GST charges in their cost in the Schedule of Fees and Charges.

Interest on Overdue Rates and Charges

Council's current policy is to adopt the maximum permissible interest rate for each year on overdue rates, charges on a simple interest basis.

Waiver or Reduction of Fees

Section 610E of the Local Government Act allows Council to waive payment of, or reduce, certain fees if it is satisfied that the case falls within a category of hardship or any other category that Council has determined.

Council will directly, or through delegated authority, assess and make determinations on requests for the reduction or waiver of fees in accordance with the following principles:

- 1. compliance with legislation, Council policy or procedure
- 2. fairness, consistency and equity
- 3. transparency
- 4. community interest only for a minor one-off fee or charge waived at the General Managers discretion (on application).

Statement of Charges for Work by Council on Private Land

Occasionally Council will carry out work for external parties or on private land. In performing this work Council is either utilising excess capacity of its resources and thereby generating additional income for the council, or acting in a community service role.

Council's pricing policy considers competitive neutrality, the actual cost (including overheads) of carrying out the work and the current market rates relevant to the work.

Statement of Borrowings

Council's borrowings are governed by the relevant provisions of the Act and Regulation. A council may borrow at any time for any purpose allowed under the Act. A council may borrow by way of overdraft or loan or by any other means approved by the Minister. The Minister may impose limitations or restrictions on borrowings by Council.

Loan Number	Project Name	Total \$'000
115	Quipolly Water Security	7,950
114	Quipolly Dam Upgrade	1,690
112	Quipolly Dam Upgrade	1,214
111	Urban Stormwater	443
	Total Borrowings	11,297

liverpoolplains.nsw.gov.au



First Fleet Memorial Garden and Freedom Camp Ground, Wallabadah

aztral